DEC INTERNATIONAL TECHNICAL SPECIFICATIONS



DVLF EXHAUST AIR VALVE AIR MANAGEMENT SYSTEMS



PRODUCT PROPERTIES

Exhaust air terminal device DVLF is a circular disc valve with a valve cone of aerodynamic design. This valve possesses excellent characteristics with regard to noise level, pressure drop and air flow capacity. The design of the sound absorbent reduces the risk of cross-talk noise. The device, which is designed for wall-mounting or, alternatively, for ceilingmounting, is available in five sizes to suit duct connections with a diameter between 80 mm and 200 mm

The design of the valve in conjunction with a foam packing prevents dirtying of the ceiling and walls.

Material and surface finish

The device is made of polypropylene plastic which is recyclable and withstands temperatures up to 100°C.

The materials used in the device are also resistant to most chemicals in small concentrations.

The device is supplied in white RAL9002 as standard.

Care

The device can be cleaned with a cloth moistened with a mild synthetic cleaning or washing agent.

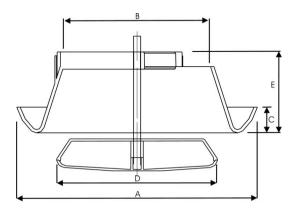
Adjustment

The cone is screwed out by the number of revolutions necessary to provide the orifice opening in mm corresponding to the pressure drop and the desired air flow according to the graph. The pressure drop is checked by introducing a suitable measurement probe into the front behind the valve cone.



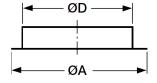
n= revolutions

DIMENSIONS in mm



DVLF	Α	В	С	D	E
080	118	46	20	60	60
100	140	69	20	80	60
125	165	92	20	104	60
150	191	118	20	130	62
160	200	126	20	138	62
200	242	170	20	177	65

DVLZ Galvanized steel sheet mounting frames, are available as an accessory.



SIZE	Α	D	Hole size
DVLZ080	107	80	Ø 90
DVLZ100	127	100	Ø 110
DVLZ125	152	125	Ø 135
DVLZ150	177	150	Ø 160
DVLZ160	187	160	Ø 170
DVLZ200	227	200	Ø 210

LIABILITY:
The information contained in this brochure was current on the publication date.
DEC INTERNATIONAL reserves the right to make changes in details at any time without prior notice. In order to avoid misunderstandings, any interested party is advised to contact DEC INTERNATIONAL checking for any changes in materials and/or information after this brochure was published.

PLEASE NOTICE:

The consultant is responsible for the actual installation and mounting of the product. The mentioned values with respect to temperatures are not appropriate to be used to determine the physical properties. These properties are also dependent on humidity and the temperature of the air inside and outside of the H.V.A.C. system.

TRADEMARKS:DEC International and the DEC logo are trademarks, or registered trademarks of Dutch Environment Corporation BV in the Netherlands and/or other countries.

DEC INTERNATIONAL TECHNICAL SPECIFICATIONS

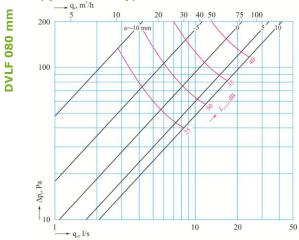


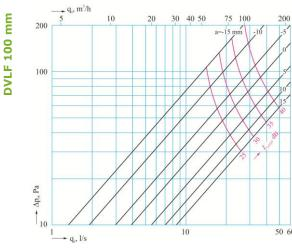
DVLF EXHAUST AIR VALVE

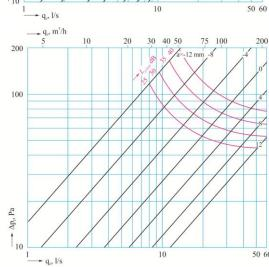
AIR MANAGEMENT SYSTEMS



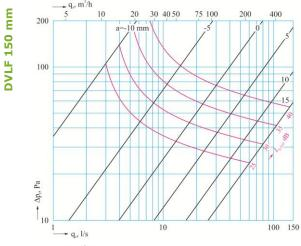


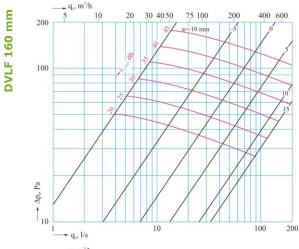


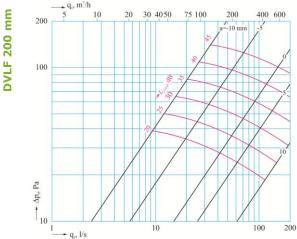












DVLF 125 mm

LIABILITY:
The information contained in this brochure was current on the publication date.
DEC INTERNATIONAL reserves the right to make changes in details at any time without prior notice. In order to avoid misunderstandings, any interested party is advised to contact DEC INTERNATIONAL checking for any changes in materials and/or information of the thir brochure was enullished. after this brochure was published.

PLEASE NOTICE:
The consultant is responsible for the actual installation and mounting of the product. The mentioned values with respect to temperatures are not appropriate to be used to determine the physical properties. These properties are also dependent on humidity and the temperature of the air inside and outside of the H.V.A.C. system.

TRADEMARKS:DEC International and the DEC logo are trademarks, or registered trademarks of Dutch Environment Corporation BV in the Netherlands and/or other countries.

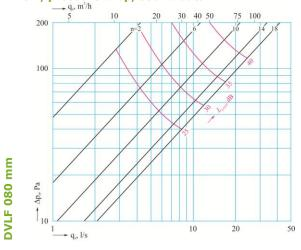


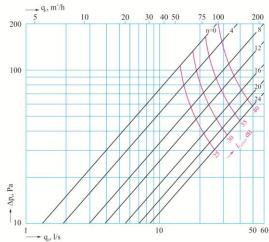
DVLF EXHAUST AIR VALVE

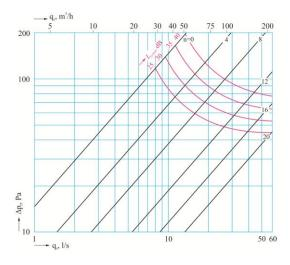
AIR MANAGEMENT SYSTEMS



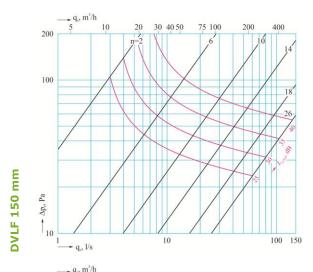
Air flow, pressure drop, sound data

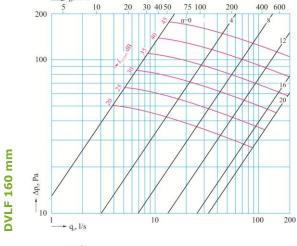


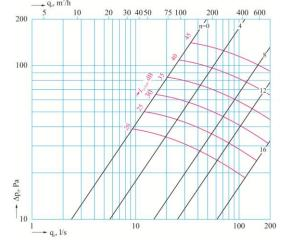




n=revolutions







DVLF 125 mm

DVLF 100 mm

LIABILITY:
The information contained in this brochure was current on the publication date.
DEC INTERNATIONAL reserves the right to make changes in details at any time without prior notice. In order to avoid misunderstandings, any interested party is advised to contact DEC INTERNATIONAL checking for any changes in materials and/or information after this hordurus was published. after this brochure was published.

PLEASE NOTICE:
The consultant is responsible for the actual installation and mounting of the product. The mentioned values with respect to temperatures are not appropriate to be used to determine the physical properties. These properties are also dependent on humidity and the temperature of the air inside and outside of the H.V.A.C. system.

TRADEMARKS:DEC International and the DEC logo are trademarks, or registered trademarks of Dutch Environment Corporation BV in the Netherlands and/or other countries.

DVLF 200 mm